Ultrasmall Audio Receiving Unit Using Infrared

Yasuyuki Matsuya[†], Takako Ishihara, Ryusuke Kawano, Junichi Inoue, and Yuichi Kado

Abstract

Most of the IT services offered to date have provided an image-based communication platform. We have now endowed ultrasmall sensors and actuators with short-range wireless communication capability and developed devices that can be attached to all sorts of everyday things, embedded in the environment, or even worn. We have investigated some of the potential applications made possible by communication between people and all sorts of objects. This article presents an overview of *VoiceUbique*, an ultrasmall audio receiver that has a tiny dynamic speaker for the actuator and uses infrared waves for short-range wireless communication.

1. Introduction

Internet and email-centered information technology (IT) has primarily been concerned with the transmission of information in the form of text and images (corresponding to the graphical user interface (GUI)), so little attention has been paid recently to the conveyance of information by plain-old human speech. To some extent this can be attributed to the fact that modern-day data communication has come to rely on packet communication in which realtime delivery is not required, while speech needs the time sequence of the data to be preserved, so packet-delivery techniques are not very applicable. Yet for the widespread dissemination of IT, the age-old medium of human speech for providing information (voice user interface (VUI)) is as important as ever, and the implementation of an interface that is extensively available and can be used by anyone is a critical means of providing information. More particularly, the ability to use such an interface virtually anywhere becomes important as the need to convey information ubiquitously increases [1], [2], and this raises the issue of making terminals wearable. We have developed

VoiceUbique as an example of a VUI terminal implemented in a wearable form. This article provides an overview of *VoiceUbique* and discusses its performance.

2. System construction of VoiceUbique

VoiceUbique is an ultrasmall audio receiver implemented in the form of a ring that we developed as a wearable VUI device that could be used in ordinary and everyday living spaces. Going beyond the usual ubiquitous access attributes of anytime and anywhere, VoiceUbique can also aim audio messages at a single person-such as just you or just me. In order for the device to be available for use anytime and anywhere, the audio receiver must be worn constantly either on the hand or in the ear, which means that its size and weight must enable it to be worn the entire day without causing any discomfort or awkwardness to the wearer. And to enable one to listen to the device for extended periods without getting tired, the sound reproduction should be as natural as possible, noise should be screened out, and the sound quality should be good enough that one can listen to and enjoy music. And finally, to achieve an interface that is so simple that anybody can use the device, we had to get rid of buttons for selecting channels and other hardto-figure-out controls. We came up with the

[†] NTT Microsystem Integration Laboratories Atsugi-shi, 243-0198 Japan E-mail: mats@aecl.ntt.co.jp

following short list of requirements for a wearable VoiceUbique receiver:

- Small enough to be implemented as a ring (total volume: a few cubic centimeters)
- 2. Capable of at least ten hours of continuous use on one small lithium coin cell
- 3. Standby power consumption of less than 10 µW
- A user interface involving completely natural and inconspicuous actions
- Good sound quality equivalent to FM-radio broadcast quality (signal bandwidth of 16 kHz and signal-to-noise ratio of 70 dB).

The tiny receiving units that are currently available for micropower, Bluetooth, and other low-power schemes are about the size of a postage stamp and consume only 30 mW of power, but these specifications are still not close to satisfying our requirements #1 and 2. A digital transmission scheme that is robust against transmission noise would be preferable to provide the sound quality stipulated in #5, so we chose to use infrared carrier communication and a digital transmission scheme based on 1-bit quantization technology for the VoiceUbique system.

Figure 1 shows the main components of the VoiceUbique system. The transmitter (a) is 70 mm \times 40 mm \times 15 mm. The infrared emitter (b) consists of IrDA (Infrared Data Association) units of the same type as used in personal computers, each 12 mm in diameter \times 65 mm long. The ring-shaped receiver (c) has a hemispherical receiver in the middle 16 mm in diameter \times 15 mm thick (2.5 cm³); the volume of the entire device including the band of the ring is 3 cm³, including a lithium non-rechargeable cell supporting continuous use for up to 35 hours, so it easily satisfies requirements #1 and 2.

Figure 2 shows a typical situation in which VoiceUbique might be used. Pausing in front of an exhibit at a museum or exhibition hall, the user nonchalantly brings her hand bearing the VoiceUbique receiver ring up to her ear, and is then able to hear a detailed description of the exhibit, background music, or other content. This allows the user to obtain information



(a) Transmitter

(b) Infrared emitter

(c) Receiver





Fig. 2. Typical situation using VoiceUbique.

about the objects on display as she moves through the exhibit, and the interface for accessing the information is perfectly natural and inconspicuous.

3. Miniaturization and reduction of power consumption

The most problematic issues in miniaturizing the receiver were the continuous operating time requirement and the volume and weight of the battery. **Table** I lists the volume, power, and weight specifications for some of the lithium non-rechargeable coin cells that are currently available. The four-digit numbers in the "battery type" column have the following meaning: the first two digits specify the diameter of the battery and the second two digits indicate ten times the the thickness of the battery in millimeters.

Considering the thickness of the battery casing (2 mm) and our ring-shaped implementation, we settled on the CR1220 cell (diameter: 12 mm). An added advantage of using this size cell is that there are both rechargeable and non-rechargeable batteries available in this size, so it would be easy to implement a version of *VoiceUbique* using either type of battery.

We calculated that to satisfy requirement #2 (ten hours of continuous use) using the CR1220 battery, the power consumed by the receiver had to be

Battery type	Volume (cm ³)	Power (mAh)	Weight (g)
CR1216	0.18	25	0.7
CR1220	0.23	35	1.2
CR1616	0.32	55	1.2
CR1620	0.40	75	1.3
CR2016	0.50	90	1.6
CR2025	0.75	165	2.5
CR2032	1.00	220	3.1

Table 1. Size versus capacity for typical commercial lithium cells. reduced to 3 mW or less. Below we discuss the system configuration that enabled us to achieve this remarkably low power consumption.

Figure 3 shows a block diagram of the circuits of the VoiceUbique system. The sound source that stores messages or other types of audio content might be the same type of device as used in an analog signal output terminal or headphone output terminal. The transmitter receives the analog signal from the sound source, adjusts the gain with an amplifier, and then converts the analog signal to a digital signal through a bit-stream conversion process using a noise-shaping analog-to-digital (A/D) converter [3]. This digital signal is then converted to an ON-OFF keying*1 infrared signal by an IrDA transmission device, and transmitted. The receiver converts the incoming infrared carrier to an electrical signal, adjusts the shape of the wave using an inverter, and recreates the original sound just by driving the speaker. An ultrasmall dynamic speaker was used to achieve an ultrasmall size.

The significant thing to note about this configuration is that it enabled us to omit some of the circuitry usually required for digital transmission from the *VoiceUbique* receiver (clock playback, frame synchronization circuitry, etc.) and also eliminated the need for a digital-to-analog (D/A) converter, so we were able to reduce both the size and the power consumption of the device at the same time. Indeed, we were able to bring the current consumption of the *VoiceUbique* receiver down to 1 mA, including the receiver operating current and the speaker drive current. **Figure 4** shows the actual measured continued usage time versus battery voltage for two different lithium batteries: CR1220 and CR1616. At the lower limit voltage of 2.2 V, the receiver could be operated



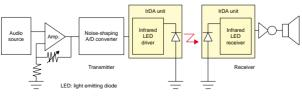


Fig. 3. VoiceUbique circuit block diagram.

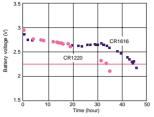


Fig. 4. Continued usage time vs. battery voltage.

continuously for up to 35 hours on one CR1220 battery.

If the IrDA receiving unit is enabled, it consumes up to about 0.4 mA of current even when it is not receiving an infrared signal. This led us to implement a standby circuit that reduces the current to 0 mA when the device is in standby mode. Essentially, it works as follows: The IrDA receiver is enabled for 30 seconds after it is turned on, and if an infrared carrier is received during that 30-s interval, it remains enabled. However, if no signal is received during the 30-s interval, the IrDA receiver is automatically disabled. The circuit uses only a few nanoamperes of current when the IrDA receiver is disabled, which means that the power consumption of the VoiceUbique in standby mode is close to 0 mW. A uniaxial slanted switch was used for the standby circuit switch, so that the user can automatically activate the switch without being aware of doing so, just by moving his hand bearing the VoiceUbique receiver up to his ear.

We thus succeeded in implementing a ring-shaped wearable audio receiver that satisfied our first three requirements: 1) ultrasmall size was achieved by implementing a tiny 3-cm³ receiver powered by an even smaller lithium battery, 2) the device can be continually operated for up to 35 hours using infrared transmission based on 1-bit quantization and a standby circuit, and 3) the standby power consumption was reduced to a few nanowatts. Although the implementation created in this work was in the shape of ring, these same technologies could just as easily be used to develop ultrasmall earphones, a strip-shaped listening device, or tiny audio receivers in all sorts of shapes.

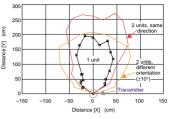


Fig. 5. Reception range of the receiver.

4. Communications distance and optical radiation safety concerns

Figure 5 shows the coverage of infrared rays when the infrared transmitter is set at Y = 0 and X = 0. The three lines show fields of error-free reception for an infrared digital carrier sent from an IrDA transmitter. Good audio reception can be received up to a distance [Y] of 150 cm and radius [X] of ±30 cm in the case of one receiver, and for a distance [Y] of 250 cm and a radius [X] of +50 cm in the case of two units. When two units are set at an angle of ±10°, good sound quality can be received up to a distance [Y] of 150 cm and radius [X] of ±60 cm. It is thus clear that by using infrared transmission, the reception range can be easilv adjusted or modified by using a different number of receiving units or by deploying them differently. This is a potentially useful feature that cannot be obtained using radio waves to transmit audio, and could for example be exploited to transmit audio content to a select audience within a specified area.

Because VoiceUbique uses invisible infrared signals, we must verify that they do not have any adverse health effects on people. The most vulnerable part of the human body is the eyes. The infrared carrier used by IrDA is dispersed light from a light emitting diode (LED) not the collimated energy of a laser, so it will be perfectly safe if there is sufficient distance between the light source and the eye. According to Japanese standard JIS-C-6802, a value of 180 mW/sr^{*2} means that one could stare into a light source (a 2.7-mm diode) positioned 10 cm away for eight straight hours and not sustain any il effects

^{*2} mW/sr: milliwatts per steradian (solid angle)




Fig. 6. Light intensity as a function of distance between units.

(class 1 safety). The IrDA emitters used in the VoiceUbique system emit 89 mW/sr, so although a single IrDA emitter would be perfectly safe, the above safety criterion could be exceeded when several units are used at the same time. We found, however, that if the units are set a certain distance apart, then the safety standard is satisfied. Figure 6 shows the light intensity measured at a point located 100 mm from the midpoint between two transmitters that are emitting simultaneously as a function of distance between the two emitters. When they are far apart, the light intensity approaches the value for a single unit. When they are close together, the light intensity is twice that of a single unit, but the intensity weakens and safety standards are met when the units are at least 100 mm apart and the midpoint between the light sources is at least 100 mm away.

This ability to allow us to freely design the communication distance and range to ensure eye safety by specifying the number and positioning of units is a unique attribute of the *VoiceUbique* system.

5. Built-in ID transmission function

Miniature RF-ID (radio frequency identification) tags could be built into VoiceUbique, so that audio messages targeting just specific individuals could be easily implemented by incorporating RF-ID tag readers in transmitters. For example, if we assume passive RF-ID tags (64 bit, 125 kHz) that can only be read and are only viable for transmission ranges up to a few centimeters, then miniature tags (2 mm in diameter \times 12 mm long) could be built into VoiceUbique. Figure 7 illustrates that, with these miniature tags embedded in the system, a user could pass her hand

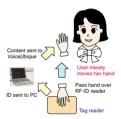


Fig. 7. Typical use of VoiceUbique with RF-ID tags.

bearing the *VoiceUbique* ring over a tag reader, and then by bringing her hand up to her ear, could hear messages intended just for that one individual.

This capability might be put to good use at an exhibition. For example, based on information collected in advance about the people attending the exhibition, a message system tailored to individual preferences and interests could be set up that provides more detailed information about the objects that people are interested in and less information about other objects.

6. Conclusion

In seeking to devise a voice user interface that can be used to gain ubiquitous access to information in everyday public places, we have developed an audio receiving unit that we have dubbed *VoiceUbique*. Implemented in the form of an ordinary ring, *Voice-Ubique* uses infrared signals, consumes only 3 mW of power, and can be used continuously for up to 35 hours. Leveraging the unique characteristics of infrared digital transmission, the system permits high-quality audio content to be delivered to certain specified users within a specified area. If RF-ID tags are embedded into the receivers, content could be delivered just to certain specific individuals. Building on this approach, we plan to promote even more ubiquitous access using this voice user interface by implementing the baseband signal processing part as an LSI to make the transmitter smaller, by further reducing the power consumption of the device, and by embedding sound sources in all sorts of everyday living places.

References

- F. Morisawa, S. Mutoh, J. Terada, Y. Sato, and Y. Kado, "Remote Hits and Stick-on Communicator That Touches Objects," Interaction 2003, Digest of Technical Papers, p. 223, Feb. 2003.
- [2] "NTT Research and Development at the Forefront of Ubiquitous Communication," Nikkei Electronics, Dec. 16, pp. 32-33, 2002.
- [3] Y. Matsuya, K. Uchimura, and A. Iwata, IEEE JSSC, Vol. SC-22, No. 6, pp. 921-929, 1987.



Yasuvuki Matsuva

Senior Research Engineer, Supervisor, Smart Devices Laboratory, NTT Microsystem Integration Laboratories.

He received the B.S. in dectronic engineering from lwate University, Wate in 1978, and Dr.Eng. degree in electronic engineering from Todyo Institute and Technology, Todyo in 1996. He Joined Mussahino Electrical Communicabione Public Cooperation (now NTT) in 1978. His primary research interests include advanced analog circuit design and low-voltage circuit technology. He is currently involved in R&D of warnhle communications devices. He is a member of the Institute of Electronics, Information. BEEL.



Takako Ishihara

Senior Research Engineer, Smart Devices Laboratory, NTT Microsystem Integration Laboratorise

In the joined Musashino Electrical Communications Laboratories, Nippon Telegraph and Telephone Public Corporation (now NTT) in 1976. She has been engaged in the testing of memory LSIs and the design of the low-power high-speed communication LSIs. She is currently engaged in R&D of voice interfaces for ubiquitous communications. She is a member of IEICE.



Junichi Inoue

Senior Research Engineer, Smart Devices Laboratory, NTT Microsystem Integration Laboratories.

He received the B.E. degree in electronic engineering from The University of Electro-Communications, Tokyo in 1977. Since joining the Electrical Communication Laboratories, Nippon Telegraph and Telephone Public Corporation (now NT), Tokyo in 1977, he has worked on R&D of memory LSI circuits. He is currently studying voice interface systems for ubiquitous communication. He is a member of IEICE.



Yuichi Kado

Executive Manager, Smart Device Laboratory, NTT Microsystem Integration Laboratories. He received the M.E. and Ph. D. degrees in

the executed time PALs and it in the Meyelen May Mayagin in 1938 and 1998, respectively, in 1988, the pointed NTF Electrical Communications Labor Mayagin in 2038 and 1998, respectively, in 1988, the pointed NTF Electrical Communications Labor and other and the Meyelen compared approximation from 1999 to 1998, he worked on the develoption of fully depleted CMOS SIMOV LSIs and and the Meyelen Communications. He has engaged in R&D on compact network applications using ultralow-power CMOS circuits technolgies for abugations communications. He has SSSC (thermalows Solid-State Circuits Conference) since 1999 and a technical commute is a neurober of IEEE and IEICE.



Rvusuke Kawano

Senior Research Engineer, Smart Devices Laboratory, NTT Microsystem Integration Laborato-

He received the B.E. and M.E. degree in electronic engineering from the University of Oxdak Prefecture, Oxdak in 1987, and 1989, respectively. He joined NTT in 1989. His primary research interests include designing high-speed digital circuits and R&D of high-speed hardware for communications. He is currently working on hardware for short-range communications. He is a member of IEICE, IEEE, and Japan Institute of Electronics Packaging (JIEP).